

### KING ABDULLAH UNIVERSITY OF SCIENCE & TECHNOLOGY

# **EOT GUIDE**

(EMERGENCY OPERATIONS TEAM)



#	Contents	Page
1.	Scope	3
2.	EOT Actions Overview	4
3.	What constitutes a situation or incident which needs to be escalated?	5
4.	Situation/Incident Escalation Procedure	5
5.	Appraisal of the Situation/Incident	5
	Situation/Incident Escalation Flow Chart	6
6.	Determine the Incident Level	7
7.	Determine the Level of EOT Activation Required	7
8.	Declaration of an emergency	8
9.1	EOT Full Activation Procedure	9
9.2	EOT Partial Activation Procedure	9
10.	UEC Notification	10
11.	Emergency Operations Center (EOC) Locations	10
12.	Activation of the Information Management System	11
13.	EOT Briefing	12
14.	Activation of Crisis Communications Plan - Template Message	13
15.	Activate Emergency Support Functions and Subject Matter Experts	14
16.	Mobilization of Resources	14
17.	Delegation and Coordination of Assignments	14
18.	Incident Action Plan	14
19.	Document all activity on the Activity Log	14
20.	Record Keeping	14
	Appendix A: Incident Action Plan Template	15
	Appendix B: Activity Log Template	23
	Appendix C: EOC Setup Checklist	24

### 1. Scope

This Aide Memoir is designed to assist the Emergency Operations Team who are tasked to support emergency response and extended recovery within an incident command system following an all hazards approach to enable a joint response to any declared emergency and deal with its secondary impacts.

The Emergency Operations Team structure allows for scalability to manage the impact of a wide range of emergency scenarios.

The information in this handbook can be applied to significant events, such as wide spread flooding, prolonged loss of utilities, mass medical emergencies, pandemics, major disruptive structural events, or imminent events which may disrupt core business operations, or community life etc.

This Aide Memoir serves as a quick reference guide in case of an emergency and does not replace the KAUST Emergency Management Plan, the Emergency Support Plans, the Business Continuity Plans, The Security Plans, or procedures. Please refer to these documents when necessary.

### 2. EOT Actions Overview

	EOT Actions Overview		Refer to the complete Action Guide for details
1	Escalation of the incident/situation	10	EOT Briefing
2	Appraisal of the situation / Risk Assessment	11	Review Current Situation + Key Issues + Priorities + Actions
3	Determine Incident level	12	Determine communication strategy - Activation of Crisis Communications Plan / mass notification
4	Determine level of EOT activation required	13	Activate Emergency Support Functions and Subject Matter Experts
5	Declaration of an emergency	14	Mobilization of Resources
6	EOT Activation	15	Delegation and Coordination of Assignments
7	UEC Notification	16	Compile Incident Action Plan
8	EOC setup as per the EOC Setup Checklist	17	Keep Activity Log – document decisions, actions and tasks delegated
9	Ensure the Information Management System is activated	18	Ensure all information documented is filed for recordkeeping

### 3. What constitutes a situation or incident which needs to be escalated?

Category #	Status	Response
I	A <b>situation</b> which has the <b>potential to escalate</b> and become an incident impacting essential services, resources, infrastructure, or the potential to cause serious injury or death or harm to KAUST's reputation.	<ul> <li>Proactive approach</li> <li>More time to prepare for the potential impact</li> </ul>
II	An <b>incident</b> which has <b>occurred and impacting</b> essential services, critical resources, infrastructure or caused serious injury or death or harm to KAUST's reputation.	<ul> <li>Reactive approach</li> <li>No time to prepare for the impact</li> </ul>

### 4. Situation/Incident Escalation Procedure

- KAUST 911, On-Scene Commander or affected Department provide Emergency Manager
   (EM) with preliminary information concerning an incident or situation.
- o Emergency Manager notify the Incident Commander (IC) and share available information.
- o Refer to the Situation/Incident Escalation Flow Chart on Page 6 for more details

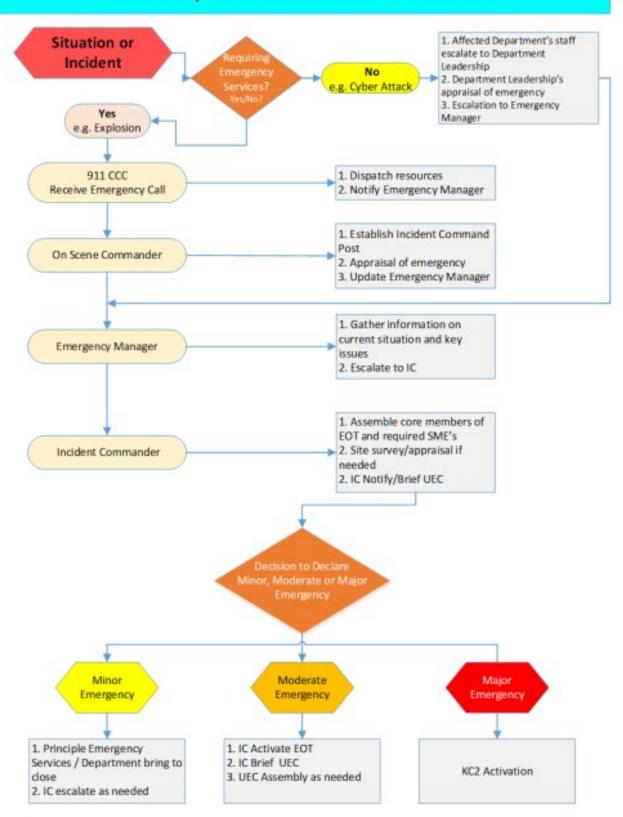
### 5. Appraisal of the Situation/Incident

IC and Emergency Manager appraises information available and align on next steps including:

- Level of incident (declaration if it is a moderate or major emergency)
- Alert Notifications and target group(s)
- Threat Assessment
- Level of EOT assembly EOT and Subject Matter Experts required?
- Location of EOC Virtual meeting (Zoom) / Physical EOC meeting



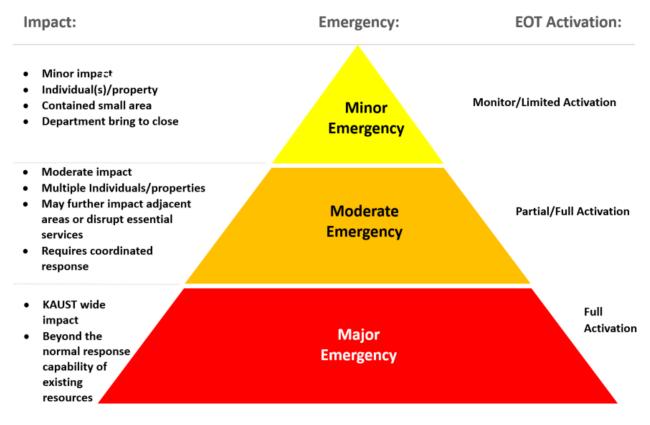
### SITUATION/INCIDENT ESCALATION FLOW CHART



6 | Page Guide - KAUST Emergency Operations Team



### 6. Determine the Incident Level



### 7. Determine the Level of EOT Activation Required

- Limited emergency conditions:
  - monitor
  - threat assessment
  - communications
  - EOT notice of developments which may impact KAUST/limited activation
- Minor emergency:
  - IC's discretion to notify/activate EOT
  - IC's discretion to activate Communications Plan
- Moderate emergency:
  - IC partially or fully activate EOT
  - IC brief UEC Chair
  - UEC Chair's discretion to activate UEC
  - Crisis Communications Plan activation
- Major emergency:
  - KC2 activation
  - Crisis Communications Plan activation



### 8. Declaration of an Emergency

### Who has the authority to declare an emergency?

- President or designee
- Incident Commander or designee
- Emergency Manager or designee

### When is an emergency declared?

- Advance Warning A situation which has the potential to escalate and significantly impacting KAUST
- A situation or incident impacting essential services, resources, infrastructure or the health and safety of the KAUST community, which requires a coordinated incident response
- A situation or incident impacting KAUST beyond the normal response capability of existing resources
- Emergency declared by local government, which has the potential to impact KAUST

### How is the emergency declared?

- An authorized person should call 911 (Landline) or 0128080911 (Mobile) and impart the following validation message:
- This is ..... (State name and title)
- A ..... (State type of incident) has occurred / is imminent
- The incident has occurred at ..... (State location)
- As an authorized officer I declare that an emergency exists
- Notify the EOT of activation. The EOT will meet at...(State time and location of meeting - virtual meeting (Zoom) / physical EOC location)



### 9.1 EOT Full Activation Procedure

•The KAUST President, Incident Commander, Emergency Manager or designee has the authority to declare an emergency and request 911 CCC to assist with activation of the EOT. 911 CCC will proceed as follows:

#### •Step 1:

•KAUST 911 CCC will send a group SMS to notify the EOT primary contacts via the 911 CCC mobile phone designated for this purpose.

#### •Step 2:

• After the SMS was sent, 911 CCC will call those EOT primary contacts who has not responded to the SMS.

#### •Step 3:

•If an EOT primary contact is not responding to the call or unable to attend, 911 CCC shall immediately call the secondary contact to attend, or if necessary call the tertiary contact.

### •Step 4:

•911 CCC will confirm the names of the EOT members who were activated, and email the EOT activation list to: EOT@kaust.edu.sa

### See template message below:

"The EOT is activated. A (State type/brief of incident) has occurred at (state location). The EOT will meet at (State time) today via Zoom. Check email for meeting request details. If Zoom doesn't work, we will default to meet at (state EOC location provided). Reply with "1" to confirm your attendance. Reply with "2" if you are unable to attend, and to initiate activation of your designated backup."

### 9.2 EOT Partial Activation Procedure

#### •Step 1:

• Emergency Manager create an EOT WhatsApp group for elected members to manage the specific incident.

### •Step 2:

- Emergency Manager sends a text message to EOT WhatsApp group containing the following details:
- Nature of the incident / situation
- Scheduled time of the EOT call/ meeting
- •Zoom link
- Meeting location as backup
- •Conference Bridge details if neccessar

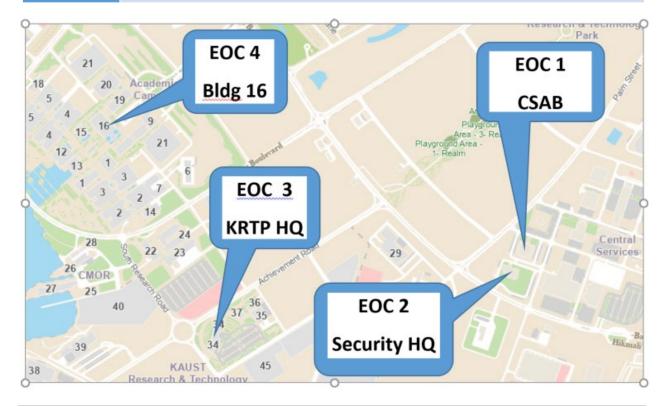


### **10. UEC Notification**

IC notify UEC Chair / brief UEC

### 11. Emergency Operations Center (EOC) Locations

EOC LOCATIONS			
VIRTUAL	EOT meetings will be conducted virtually, using Zoom / WebEx / Conference Bridge, unless a physical EOC will be stood up as per the alternative options below.		
EOC 1	CSAB, Level 2, Conference Room 245 (Central Services District) <a href="https://goo.gl/maps/TzsbCXXKD61HoTWw8">https://goo.gl/maps/TzsbCXXKD61HoTWw8</a> (For 24/7 access, call CSAB Key Control: 808 5319 or Lock-Out Hotline: 012 808 3111)		
EOC 2 (Backup power supply)	Security HQ, , Ground Level Conference Room (Central Services District) <a href="https://goo.gl/maps/7TfAXDNGUNbjMPfN9">https://goo.gl/maps/7TfAXDNGUNbjMPfN9</a> (Conference room kept unlocked)  In case of KAUST wide power outage, or communications outage, this EOC will be used.  KAUST Research & Technology Park HQ, Ground Level Conference Room 1133 (KRTP)		
	https://goo.gl/maps/7WHGGMB6hyjA8knEA (Conference Room kept unlocked. Lock-Out Hotline: 012 808 3111)		
EOC 4	Campus Building 16, Level 3, Room 3101 and/or Room 3103 Will be considered for use, if the campus is not impacted and safe.		





### 12. Activation of the Information Management System

The Information Coordinator document the following information to feed into the Incident Action Plan:

- Current situation the facts
- o Key issues
- o Incident strategic objectives and priorities
- o Immediate actions and assignment to bring the situation under control
- o Time and location of the first Planning Meeting

EMERGENCY INFORMATION MANAGEMENT SYSTEM			
"Current Situation – The FACTS"	"Key Issues"		
The present situation, described clearly and succinctly, as a basis for coordination and decision making. To include a list of key events that informs an understanding and interpretation of the recognized current situation.   Exact Location-  Type of Emergency-  Hazards -  Access Routes-  Number & Type of Casualties-  Emergency Services Present & Required-	The important issues arising and against which the overall response needs to be constantly assessed.  Rescues required- Treatment of Casualties- Transport of Casualties- Extinguish Fires- Contain Leaks/Spills- Isolate Dangerous Buildings/Areas- Current Resources Coping?- Additional Resources / Specialized Equipment required-		
"Strategic Aims / Priorities"	((A -A) 1)		
Strategie Aims / Therities	"Actions"		



### 13. EOT Briefing

AGENDA FOR FIR	ST EOT MEETING		
Item	Action		
Incident Commander Briefing	<ul> <li>Verify attendance of EOT Command Staff and General Staff activated</li> <li>Establish Information Management System</li> </ul>		
Analysis of Impact – "The Recognized Current Situation" & "Key Issues"	<ul> <li>Updates by EOT Functions – FACTS and Impacts</li> <li>Evaluate the scope of the incident or circumstance and its implications (Injuries, existing threats, critical services or infrastructure impacted.</li> <li>Determine if existing resources are coping</li> <li>Determine additional resources and or specialist equipment required</li> <li>Observe the welfare of the community</li> </ul>		
Objectives – "Tactical Aims/Priorities & "Actions"  Resources	<ul> <li>Determine objectives</li> <li>Define and prioritize these objectives</li> <li>Minimize the potential impact of the incident or circumstance</li> <li>Maintain mission critical activities</li> <li>Instill and maintain trust and confidence of the KAUST Community</li> <li>Minimize the potential impact on KAUST reputation</li> <li>Identify immediate actions to bring the situation under control.</li> <li>Identify resources needed</li> <li>Activate required Emergency Support Functions and mobilize Subject Matter Experts</li> <li>Request for external support if needed</li> </ul>		
Communication Strategy  Any Other Business	<ul> <li>New developments and updates to         KAUST Community, Research Park         Tenants</li> <li>Service Providers / Key partners</li> <li>External Stakeholders</li> <li>Set time for next EOC meeting</li> </ul>		



### 14. Determine communication strategy - Activation of Crisis Communications Plan / Mass Notification

#### **EMERGENCY INFORMATION RELEASE TEMPLATE**

To: KAUST Community Information Release

Re: Incident Occurring at KAUST on 00th of XXXXXXX 20XX at XX.XX Hrs. KSA Time

#### 1. Introduction

### What is the subject of the communication?

Update on Weather Conditions and Services at KAUST

### Who are we addressing?

Dear KAUST Community,

What is the nature of the incident? Over the past several hours, KAUST has experienced a significant amount of rainfall. While we do not anticipate any further heavy rains, many streets within the community are flooded. Our drainage system is operational and additional pumps have been dispatched to flooded areas to bring the streets back to normal.

### 2. What are the precautionary measures?

For your safety and the safety of others, please avoid entering any areas full of water, as flooding can create hidden dangers that are not apparent to the eye.

### 3. What Logistical information is necessary?

As a result of the flooding, all transportation within KAUST has been temporarily suspended until 11:00 a.m. Likewise, buses to Jeddah and Madinah have also been suspended for today as the rain pattern is proceeding south.

All community, health and retail services will be open and normal operations for all dining and recreation facilities will proceed today.

### 4. How should people follow up?

For all issues requiring an immediate attention, call the Facilities Helpdesk 012-808-0959. For less urgent property damage or maintenance requests, e-mail:

fchelpdesk@kaust.edu.sa. If you are experiencing minor leakage, please ensure that your balcony drains are unblocked, and clear of debris.

We will keep you updated if there are any further developments. Please continue to monitor your e-mail and <u>The Lens</u> for updates.

### Which emergency and non-emergency numbers should we include?

- Dialing 911 from a mobile phone Call 012 808 0911
- Dialing 911 from a KAUST landline Call 911
- Government Affairs emergency number +966 54 470 1111
- HR helpdesk 012 808 2055 or +966 54 470 0277 from a mobile phone



### 15. Activate Emergency Support Functions and Subject Matter Experts

### 16. Mobilization of Resources

IC approves mobilization and dispatching of additional resources as requested or as the seriousness of the incident dictates.

### 17. Delegation and Coordination of Assignments

EOT Members brief support teams on the current situation and delegate tasks as necessary.

### 18. Incident Action Plan

The IAP is a written plan that defines the incident objectives and reflects the tactics — necessary to manage an incident during an operational period The EOT with guidance of the Planning Chief, develops a dynamic Incident Action Plan containing the following elements.

Refer the Incident Action Plan Template attached as Appendix A.

### 19. Document all activity on the Activity Log

Refer the Activity Log Template attached as Appendix B.

### 20. Record Keeping

Ensure all information documented e.g. Incident Action Plan and Activity Logs, are uploaded on the EOT Shared Folder for recordkeeping.



### **APPENDIX A**

INCIDENT ACTION PLAN (IAP)  The IAP describes the current situation, identify key issues, and defines the strategic priorities which needs to be actioned to manage an incident during an operational period.					
Incident Name:					
Operational		Operational		Incident Action	
Period - from		period - to		Plan - Ref number	
date and time:		date and time:		(Starting No. 01)	

EMERGENCY OPERATIONS TEAM  List of individuals performing in EOT functional roles, including subject matter experts in supportive roles for the operational period				
EOT Function Name Contact No.				
Incident Commander				
Safety Officer				
Communications Officer				
Liaison Officer (GA)				
Operations Chief				
Planning Chief				
Finance Chief				
Logistics Chief				
People Chief				
Emergency Manager				
Information Coordinator				
Subject Matter Expert/Dept.				
<b>Principle Emergency Services</b>				
On-Scene Incident Commander				
KAUST Fire Department Contact				
Security Department Contact				
KAUST Health Contact	_			



Describe the	CURRENT SITUATION  key events and the known facts to get a clear understanding of the present situation and the impact to aid in coordination and decision making.
Nature of Incident	
Location/s	
Impact	
	KEY ISSUES  cribe key issues e.g. resource needs, areas of vulnerability, hazards and other challenges.
2.	
3.	
4.	
List the p	STRATEGIC PRIORITIES  riorities items that must be actioned in order to meet the overall strategic aim (strategic

STRATEGIC PRIORITIES					
List the pr	List the priorities items that must be actioned in order to meet the overall strategic aim (strategic				
	direction).				
1.					
2.					
3.					
4.					



### **ACTIONS**

List the specific actions to achieve each priority and bring the situation under control. Assign responsibility, and time-stamp all actions to keep track of progress.

	responsibility, and time-stamp all actions to keep track of progress.			
PRIORITY	Actions	RESPONSIBLE	DATE & TIME	DATE & TIME
1			ASSIGNED	COMPLETED
	1.			
	2.			
	3.			
	4.			
	7.			
PRIORITY	Actions	RESPONSIBLE	DATE & TIME	DATE & TIME
2			ASSIGNED	COMPLETED
	1.			
	2.			
	3.			
	4.			
	4.			
PRIORITY	ACTIONS	RESPONSIBLE	DATE & TIME	DATE & TIME
3	7.5		ASSIGNED	COMPLETED
	1.			
	2.			
	3.			
	4.			
PRIORITY	ACTIONS	Dreponeini r	DATE & TIME	DATE & TIME
4	ACTIONS	RESPONSIBLE	ASSIGNED	COMPLETED
4	1.		7.05101425	COM LLIED
	2.			
	3.			
	4.			



		NICATIONS				
	Outline the method of communication and key message points. Include information such as known					
safety hazard	ls, specific precautions to be ol	bserved and important instructions or updates.				
Target Audience	Communication Platform	Key Message Points				
	Email / KAUST ALERT /					
	KAUST Central / Meeting					
<b>Emergency Support</b>						
Functions (ESF's)						
runctions (LSF 3)						
Internal: KAUST						
Community						
External: Media						
External:						
Government						
Agencies						
- Gomerou						
Other						
	I					

<b>SAFETY</b> Identify hazards and risk levels. Describe tactics to eliminate or reduce the risk. Outline safety briefing, safe work practices and procedures.			
Hazards	Risk Level	Tactics to Mitigate Risk	
1.			
2.			
3.			
4.			
5.			

Risk Level:	Low	Medium	Significant	High

	MEDICAL
	n the number of injured or dead, nature of injuries, status of KAUST Health's
	asualties, need for additional hospitals and medical transportation services.
Number of persons	
injured	
Nature of injuries	
Number of persons	
dead	
ucau	
Cause of death	
Number of injured	
treated at KH	
Describe need for	
additional health care	
capacity	
Identify alternative	
hospitals/facilities	
Describe number of	
patients transferred	
and name of hospitals	
Other	
	•

### **SHELTER / EVACUATION** Identify the number of persons in need of shelter, locations(s) where affected individuals will be sheltered and how they will be evacuated if necessary. **Number of evacuees** Number of persons in need of shelter Shelters assigned and capacity Transport plan to shelters



Holding centers/areas for mass evacuation	
Transport plan	
Alternative accommodation / Hotels	
Special needs evacuees	
Animal shelter plan	

ATTACHMENTS (MAPS / CHARTS / SATELLITE IMAGES / PICTURES / W Provide intelligence on the impacted areas and developing trends to help plan for	

	ADDITIONAL	NOTES		
NEXT EOT MEETING				
Location:		Date:	Time:	
Comments:				
INCIDENT COMMAND	DER'S APPROVAL			
Prepared by:		Signature:		
Approved by:		Signature:		
Date:		Time:		
	<u> </u>			

## Intentionally Left Blank

### **APPENDIX B: ACTIVITY LOG**

1. Incident Name:		2. Operational Period:		
	!	Date From:	Time From:	
		Date To:	Time To:	
3. Name:		4. Functional Area/Department/ Area of Subject Matter Expertise:	5. Incident Command System Position:	
6. Resources Assig	gned: Support Staff			
Name & Contact Deta	ails	Position	Function	
7. Activity Log:				
Date/Time	Notable Activities			
8. Prepared by: Name:		Position/Title:	Signature:	
ICS 214, Page 1		Date/Time:		

### **APPENDIX C**

EOC SETUP CHECKLIST	<b>/</b>
Unlock EOC and set up EOC staff position plaques and EOT handbooks.	
Mobilize AV Support – call 808 0101 or 808 3188	
Mobilize Security Technologist if CCTV access required. (call security 922)	
Set up audio-visual equipment and CCTV monitors if required	
Set up telephones and communication equipment	
Establish Information Management System – Information Coordinator	
Capture the following information:	
- Recognized Current Situation	
The present situation, described clearly and succinctly, as a basis for coordination and decision making. To include a list of key events that informs an understanding and interpretation of the recognized current situation.  - <b>Key Issues</b>	
The important issues arising and against which the overall response needs to be constantly	
assessed Strategic Aims/Priorities	
The overall aim (strategic direction) and the priority items that must be actioned in order to meet the aim.  - Actions	
- Actions  Actions that have been decided in order to bring the situation under control, marked off and time-stamped when achieved.	
Circulate Attendance List for signature by all attendees	
Circulate Attenuance List for signature by an attenuees	
Hand out stationary as required	
Digitize information on flip charts and white boards for record keeping	

